Multi-function electronic staircase timers 1 NO 16 A 17.5 mm wide

Type 14.01

- 8 functions
- Switch-off "early warning" options

Type 14.71

- 3 functions
- Time setting from 30 seconds to 20 minutes
- "Zero crossing" load switching
 "Switch-off early warning" model 14.01
- Suitable for 3 or 4 wire systems, with automatic recognition
- Compatible with movement detectors (18 series)
- LED status indicators
- Cadmium free contact material
- Can be used with illuminated push buttons
- "Blade + cross" both flat blade and cross head screw drivers can be used to adjust the function selector, the timing trimmer, and to disengage the 35 mm rail mounting clip
- 35 mm rail (EN 60715) mount

For outline drawing see page 8 **Contact specification**

Contact configuration

• European Patent

14.01/71 Screw terminal



14.01



- 8 functions:
- Staircase timer
- Staircase timer + maintenance function
- Staircase timer with early warning
- Staircase timer with early warning + maintenance function
- Timing step relay
- Timing step relay with early warning

1 NO (SPST-NO)

- Step relay
- Light ON





- 3 functions:
- Staircase timer
- Staircase timer + maintenance function

1 NO (SPST-NO)

continuous

-10...+60

IP 20

- Light ON

contact conniguration				
Rated current/Maximum peak cu	rrent A	16/30 (120 A - 5 ms)	16/30 (120 A - 5 ms)	
Rated voltage/				
Maximum switching voltage	V AC	230/—	230/—	
Rated load AC1 VA		3700	3700	
Rated load AC15 (230 V AC)	VA	750	750	
Nominal lamp rating:				
230 V incandes	scent/halogen W	3000	3000	
fluoresce	ent tubes with			
ele	ctronic ballast W	1500	1500	
fluorescent tubes with				
electrom	agnetic ballast W	1000	1000	
	CFL W	600	600	
	230 V LED W	600	600	
LV halogen or LED with				
electronic ballast W		600	600	
LV halogen or LED with electromagnetic ballast W				
		1500	1500	
Minimum switching load	mW (V/mA)	1000 (10/10)	1000 (10/10)	
Standard contact material		AgSnO₂	AgSnO ₂	
Supply specification				
Nominal voltage (U _N)	V AC (50/60 Hz)	230	230	
	V DC	_	_	
Rated power	VA (50 Hz)/W	3/1.2	3/1.2	
Operating range	AC (50 Hz)	(0.81.1)U _N	(0.81.1)U _N	
	DC		_	
Technical data				
Electrical life at rated load in AC1 cycles		100 · 10³	100 · 10³	
Delay setting min		0.520	0.520	
Max no. of illuminated push-button (≤ 1 mA)		30	30	

continuous

-10...+60

IP 20

CE EHI @ @

°C

Maximum impulse duration

Ambient temperature range

Approvals (according to type)

Protection category

finder

Mono-function electronic staircase timers 1 NO 16 A 17.5 mm wide

Type 14.81

- Staircase timer + maintenance function

Type 14.91

- Signal ON pulse timer
- Time setting from 30 seconds to 20 minutes
- "Zero crossing" load switching
- Wiring compatible with mechanical versions and with old type (low emission) illuminated pushbuttons
- Suitable for 3 or 4 wire systems, via "pushbutton configuration"
- 110...125 V AC supply version available (14.81)
- Cadmium free contact material
- Can be used with illuminated push buttons
- "Blade + cross" both flat blade and cross head screw drivers can be used to adjust the function selector, the timing trimmer, and to disengage the 35 mm rail mounting clip
- 35 mm rail (EN 60715) mount

14.81/91 Screw terminal



14.81



- Mono-function:
- Staircase timer + maintenance function
- All 4 terminal on same side

14.91



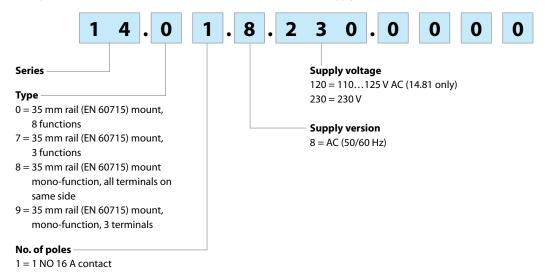
- Mono-function:
- Signal ON pulse timer
- All 3 terminal on same side

For outline drawing see page 8

3 1 1 3 1			
Contact specification			
Contact configuration		1 NO (SPST-NO)	1 NO (SPST-NO)
Rated current/Maximum peak current A		16/30 (120 A - 5 ms)	16/30 (120 A - 5 ms)
Rated voltage/			
Maximum switching voltage V AC		230/—	230/—
Rated load AC1	VA	3700	3700
Rated load AC15 (230 V AC)	VA	750	750
Nominal lamp rating:			
230 V incande	scent/halogen W	3000	3000
fluorescent tubes with			
electronic ballast W fluorescent tubes with		1500	1500
		1000	1000
electron	electromagnetic ballast W CFL W		600
	230 V LED W	600	600
IV haloge		000	000
LV halogen or LED with electronic ballast W		600	600
LV halogen or LED with			
electromagnetic ballast W		1500	1500
inimum switching load mW (V/mA)		1000 (10/10)	1000 (10/10)
Standard contact material		AgSnO₂	AgSnO ₂
Supply specification			
Nominal voltage (U _N)	V AC (50/60 Hz)	110125/230	230
	V DC	_	_
Rated power	VA (50 Hz)/W	3/1.2	3/1.2
Operating range	AC (50 Hz)	(0.81.1)U _N	(0.81.1)U _N
	DC	_	_
Technical data			
Electrical life at rated load in AC1 cycles		100 · 10³	100 · 10³
Delay setting	min	0.520	0.520
Max no. of illuminated push-button (≤ 1 mA)		25	25
Maximum impulse duration		continuous	continuous
Ambient temperature range	°C	-10+60	-10+60
Ambient temperature range Protection category	°C	−10+60 IP 20	-10+60 IP 20

Ordering information

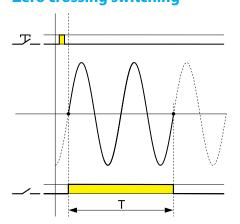
Example: 14 series multi-function timer, 1 NO (SPDT-NO) 16 A contact, supply rated at 230 V AC.



Technical data

Insulation				
Dielectric strength between open contacts V A		V AC	1000	
Other data				
Power lost to the enviro	nment			
	without contact current	W	1.2	
	with rated current	W	2	
Maximum cable length for push-button connection m		200		
Screw torque Nm		0.8		
Max. wire size			solid cable	stranded cable
		mm²	1 x 6 / 2 x 4	1 x 4 / 2 x 2.5
		AWG	1 x 10 / 2 x 12	1 x 12 / 2 x 14

Zero crossing switching



- 1 Lower inrush current protects and increases lamp life
- 2 Lower inrush current reduces the possibility of contact welding
- 3 The current at switch-off is also lower, reducing stress and wear on the contacts

Note

Using the type 14.91, the lamps are switched on directly by the push-button


Accessories



Adaptor for panel mounting, 17.5 mm wide

020.01

020.01



Sheet of marker tags, plastic, 72 tags, 6 x 12 mm

060.72

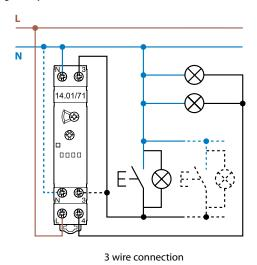


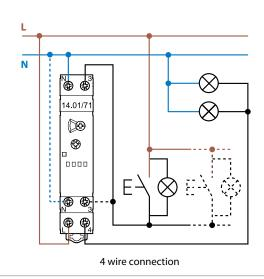
Wiring diagrams

Type 14.01 14.71 Red LED indication:

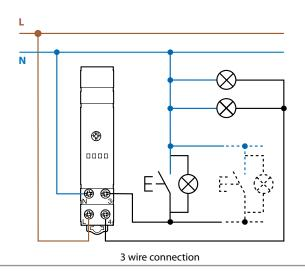
Continuous = relay ON

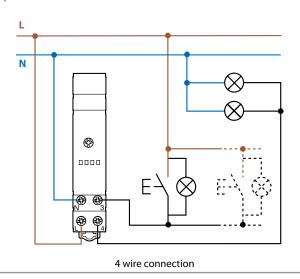
Blinking = relay OFF



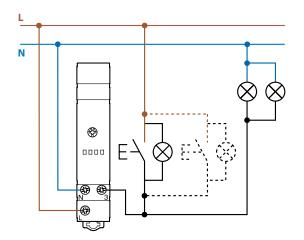


Type 14.81 (push-button configuration procedure, as per the Installation manual)



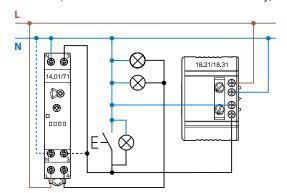


Type 14.91 (the push-buttons must be rated for the load current)

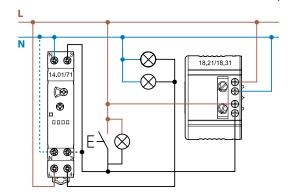


Wiring diagrams - 14.01 or 14.71 without Staircase maintenance function, triggered by PIR movement detector (18 series).

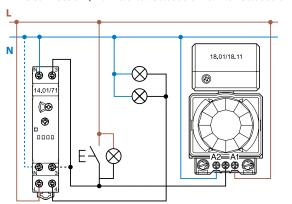
3 wire connection (with 18.21.8.230.0300 or 18.31.8.230.0300 only)



4 wire connection (with 18.21.8.230.0300 or 18.31.8.230.0300 only)



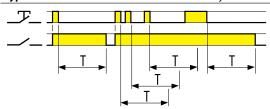
4 wire connection (with 18.01.8.230.0000 or 18.11.8.230.0000 only)





Functions

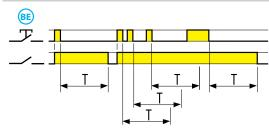
Type 14.01 Functions selectable with front rotary selector

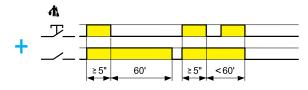


(BE) Staircase timer

On initial impulse the output contact closes and timing starts for the pre-set duration; subsequent impulses during the timing period will extend the timing period by the full pre-set value.

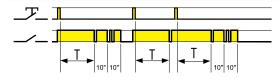
On expiry of the time delay, the output contact opens.





(ME) Staircase timer + Staircase maintenance

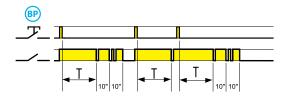
In addition to the Staircase timer function (BE), an impulse of ≥ 5 seconds will close the output contact for 60 minutes, after which time the contact will open. Ideal for maintenance or cleaning activities. The 60 minute timing can be interrupted by a further impulse of \geq 5 seconds, and the output contact then opens

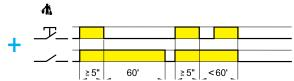


(BP) Staircase timer with early warning

On initial impulse the output contact closes and the timing starts for the pre-set duration. After the timing period, the output contact blinks off once; 10secs later the contact blinks off twice, and after a further 10secs the contact opens.

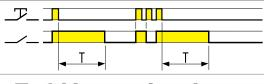
During the pre-set and 20 second warning time, it is possible, by a further impulse, to extend the time by the full pre-set value.





(MP) Staircase timer with early warning + Staircase maintenance

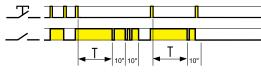
In addition to the Staircase timer function (BP), an impulse of ≥ 5 seconds will close the output contact for 60 minutes, after which time the contact will open. Ideal for maintenance or cleaning activities. The 60 minute timing can be interrupted by a further impulse of \geq 5 seconds, and the output contact then opens



(IT) Timing step relay

On initial impulse the output contact closes and timing starts for the pre-set duration; On expiry of the time delay, the output contact opens.

During the timing period it is possible to immediately open the contact with a further impulse.



(IP) Timing step relay with early warning

On initial impulse the output contact closes and timing starts for the pre-set duration; After the timing period, the output contact blinks off once; 10 secs later the contact blinks off twice, and after a further 10 secs the contact opens.

During the pre-set and 20 second warning time, it is possible to immediately open the output contact by a further impulse.



(RI) Step relay

After every impulse, the output contact changes state - alternately switching from open to closed and vice versa.

🗘 Light ON


With this function set - the output contact stays permanently closed.

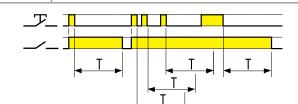
NOTE: The blinking within the Early Warning functions (BP and IP) could cause re-start problems for fluorescent lamps with electromagnetic chokes (both conventional and compact types); We consequently suggest not to use such lamps with these functions.

Functions

Type 14.71 Functions selectable with front selector

3-function front selector

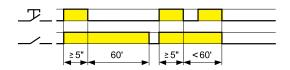




Staircase timer

On initial impulse the output contact closes and timing starts for the pre-set duration; subsequent impulses during the timing period will extend the timing period by the full pre-set value.

On expiry of the time delay, the output contact opens.



★ Staircase maintenance

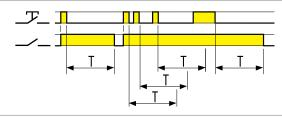
An impulse of \geq 5 seconds will close the output contact for 60 minutes, after which time the contact will open. Ideal for maintenance or cleaning activities. The 60' timing can be interrupted by a further impulse of \geq 5 seconds, the output contact opens.



🗘 Light ON

With this function set - the output contact stays permanently closed.

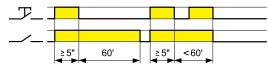
Type 14.81



Staircase timer

On initial impulse the output contact closes and timing starts for the pre-set duration; subsequent impulses during the timing period will extend the timing period by the full pre-set value.

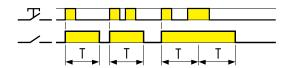
On expiry of the time delay, the output contact opens.



"Staircase maintenance" function

An impulse of \geq 5 seconds will close the output contact for 60 minutes, after which time the contact will open. Ideal for maintenance or cleaning activities. The 60' timing can be interrupted by a further impulse of \geq 5 seconds, which will re-establish the staircase timer function; so on expiry of the staircase time delay, the output contact opens.

Type 14.91



Signal ON pulse

On initial impulse the output contact closes, and remain so for the duration of the preset delay. On expiry of the time delay, the output contact opens.



Outline drawings

